





This presentation and the accompanying slides (the "Presentation"), has been prepared by Uno Minda Limited (the "Company"), solely for information purposes and do not constitute any offer, recommendation or invitation to purchase or subscribe for any securities, and shall not form the basis or be relied on in connection with any contract or binding commitment whatsoever. No offering of securities of the Company will be made except by means of a statutory offering document containing detailed information about the Company.

This Presentation has been prepared by the Company based on information and data which the Company considers reliable, but the Company makes no representation or warranty, express or implied, whatsoever, and no reliance shall be placed on, the truth, accuracy, completeness, fairness and reasonableness of the contents of this Presentation. This Presentation may not be all inclusive and may not contain all of the information that you may consider material. Any liability in respect of the contents of, or any omission from, this Presentation is expressly excluded.

Certain matters discussed in this Presentation may contain statements regarding the Company's market opportunity and business prospects that are individually and collectively forward-looking statements. Such forward-looking statements are not guarantees of future performance and are subject to known and unknown risks, uncertainties and assumptions that are difficult to predict. These risks and uncertainties include, but are not limited to, the performance of the Indian economy and of the economies of various international markets, the performance of the auto ancillary industry in India and world-wide, competition, the company's ability to successfully implement its strategy, the Company's future levels of growth and expansion, technological implementation, changes and advancements, changes in revenue, income or cash flows, the Company's market preferences and its exposure to market risks, as well as other risks. The Company's actual results, levels of activity, performance or achievements could differ materially and adversely from results expressed in or implied by this Presentation. The Company assumes no obligation to update any forward-looking information contained in this Presentation. Any forward-looking statements and projections made by third parties included in this Presentation are not adopted by the Company and the Company is not responsible for such third-party statements and projections.



## **CONTENT**

	Industry Landscape	04
02.	Operational Highlights	05
03.	Financial Highlights	06
04.	Business Review	12
05.	Strategic Business Update	17
06.	Annexures	20
07.	Overview: Uno Minda Group	23

## **INDUSTRY HIGHLIGHTS**



## **Government Initiatives:**Anti dumping duty has been exter

Anti dumping duty has been extended on 4W Alloy Wheels to have level playing field for alloy wheel manufacturers in India.

## **Semi-conductor Chip Shortage:**

The supply side pressures are easing out with promising volumes from the OEMs.

# Improved 2W Demand amidst stable PV volumes:

PV demand continued to remain promising led by the array of new launches amidst the early signs of revival in 2W and CV business

#### **Pricing Pressure:**

Pricing Pressure have started to ease out as the metal costs continue to dip southwards, however gas prices remain at elevated level



## KEY OPERATIONAL HIGHLIGHTS FOR THE QUARTER





The Board approved formation of JV with 50.1% stake held by Uno Minda to manufacture traction motors for 2W and 3W EV vehicles



is approved by Board at a total outlay of Rs  $\sim$ 400 Crs over the course of next 5 years. Initial Outlay is estimated to be  $\sim$ 230 Crs

# **Expansion in 4W Alloy Wheel Capacity**

The Board approved another expansion of 60K wheels at a project cost of Rs 190 Crs at Bawal Plant of Minda Kosei Aluminum Wheels

#### JV with Tachi-S

The Board has approved formation of JV with 51% stake held by Uno Minda to manufacture recliners and other seating mechanisms in phased manner

# New 4W Switches Manufacturing Facility

is approved by Board to be set up at Farukhnagar under the subsidiary, Mindarika Pvt. Ltd at an initial outlay of Rs 110 Crs





## KEY FINANCIAL HIGHLIGHTS FOR THE QUARTER



Revenues increased by 36% Y-o-Y to

Rs 2,877 Cr

for the quarter

EBIDTA higher by 40% Y-o-Y to

Rs 318 Cr

for the quarter



EBIDTA margin higher by 29 bps on Y-o-Y at

at 11.1%

for the quarter

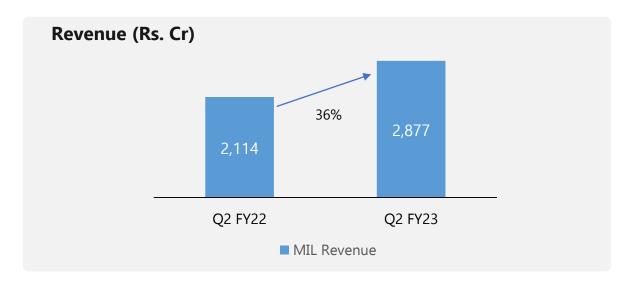
PAT increased by 80% on Y-o-Y basis to

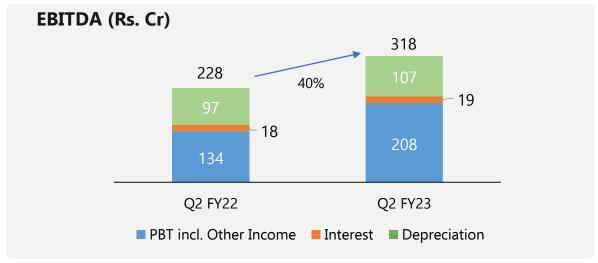
Rs 170 Cr

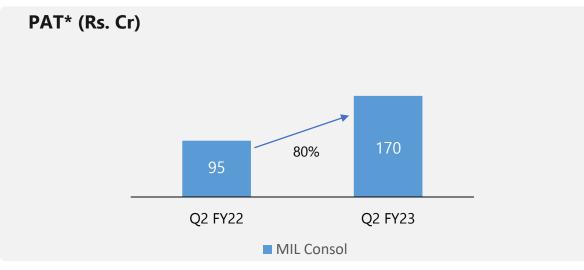
for the quarter

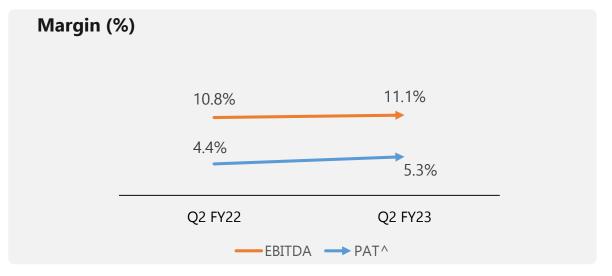


## **CONSOLIDATED FINANCIAL HIGHLIGHTS – Q2 FY23**





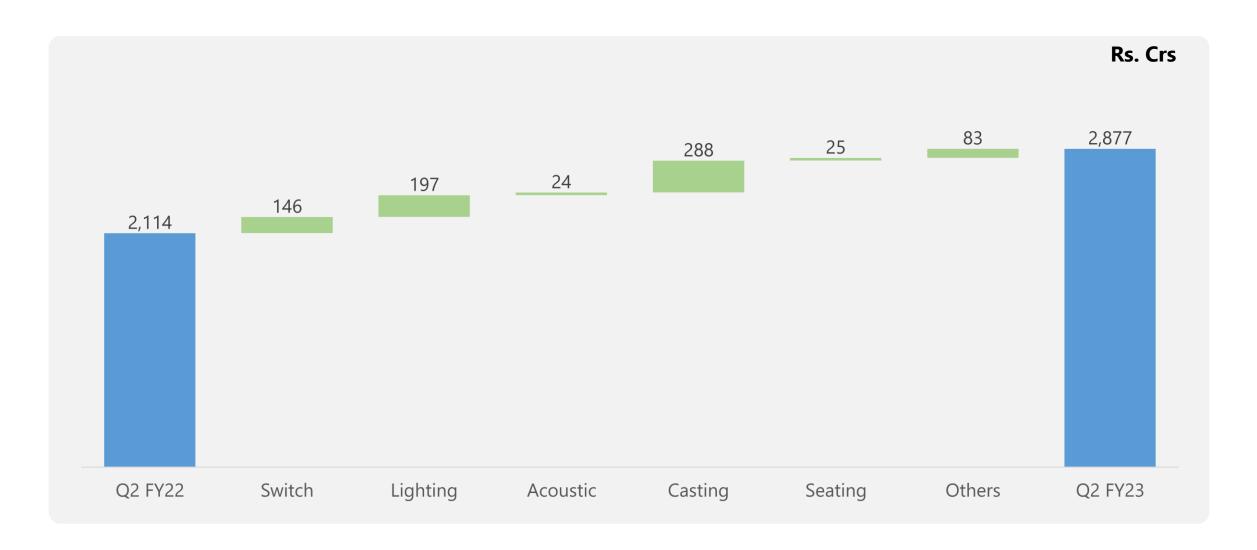




<sup>\*</sup>PAT UML Share

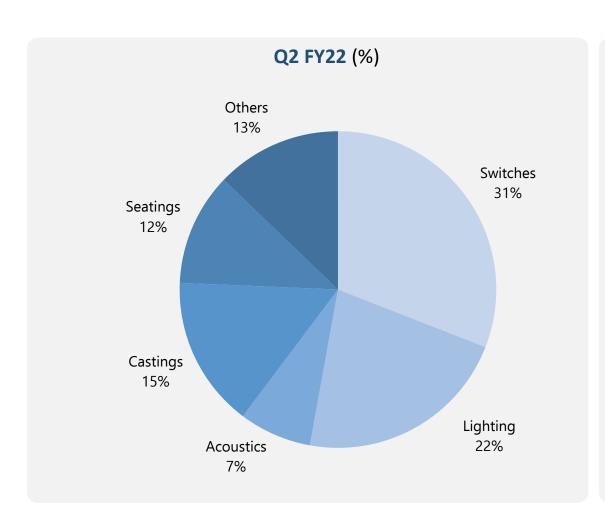


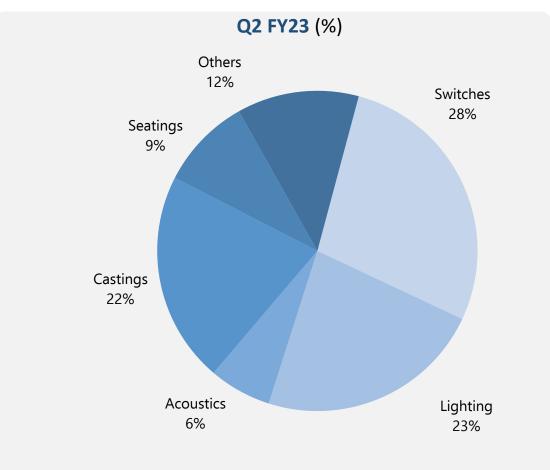








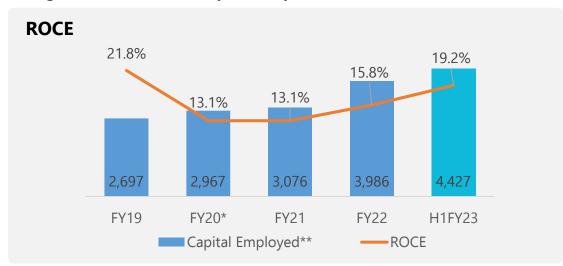


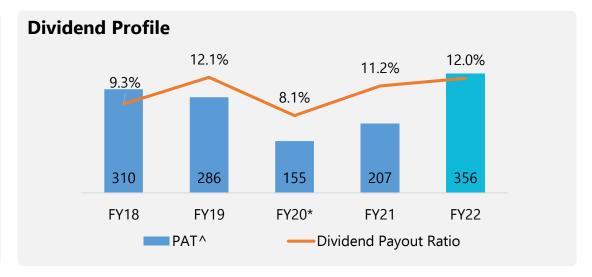


### FINANCIAL INDICATORS



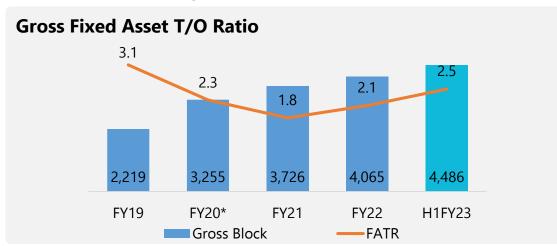
Building Shareholder Value year on year...

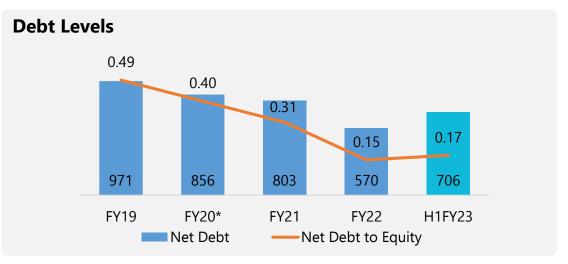




Growth without stressing the Balance Sheet...

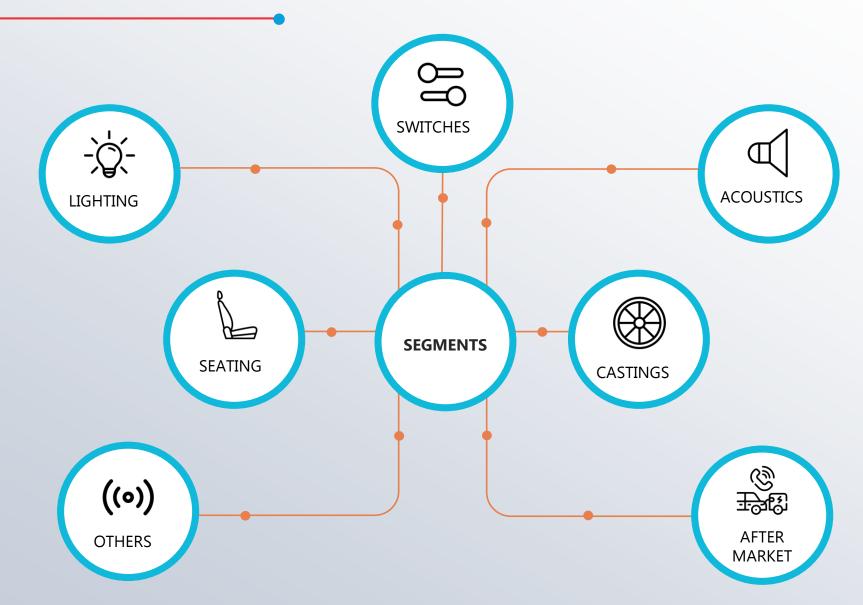
\*Restated





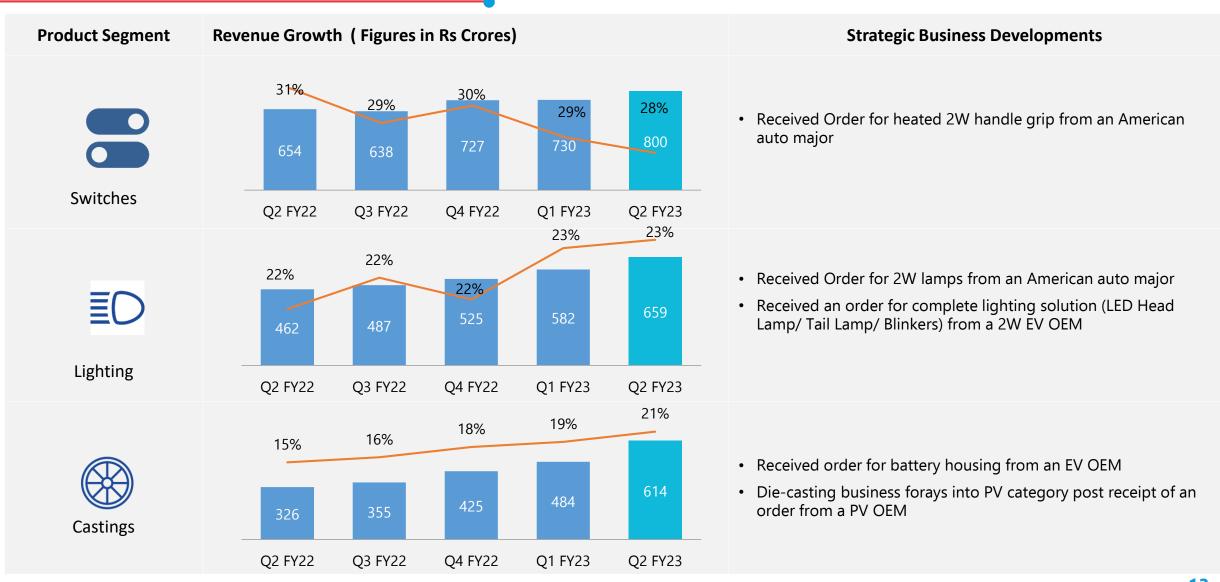








### **BUSINESS REVIEW**

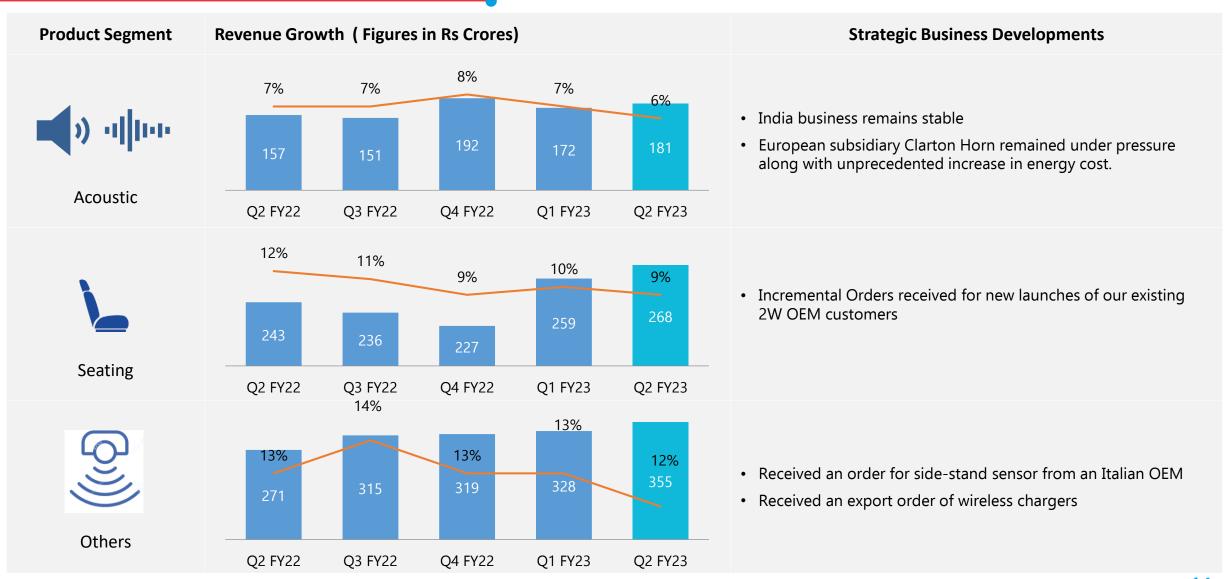


Revenue Share

Revenue





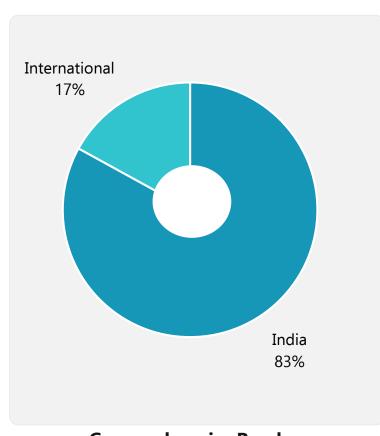


Revenue Share

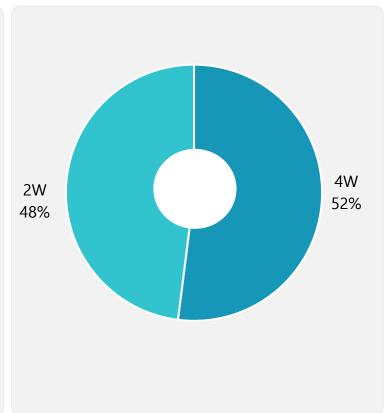
Revenue

## **REVENUE BREAKUPS**





Aftermarket 9% OEM 91%



**Geography-wise Breakup** 

**Channel-wise Breakup** 

**Segment -wise Breakup** 





#### **Key Highlights**

- Revenue of Rs 252 Crs during the quarter
- Leadership position in major products categories
- Strong brand recall with loyal customer base
- Continuous expansion of existing Product portfolio & Addition of new product lines Alloys, Infotainment, Seating, Air Braking etc.

#### 6,500+ SKUs

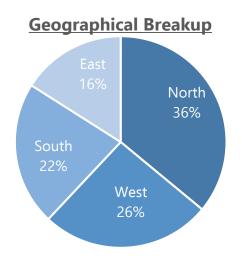
Switches, Horns, Lightings, Batteries, Filter, Indicator, Bulbs, RVMs, Braking, Shocks & struts and Accessories

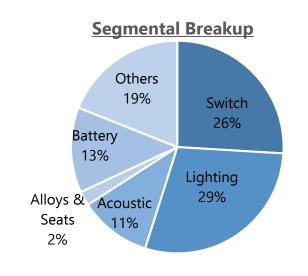
### 150,000+

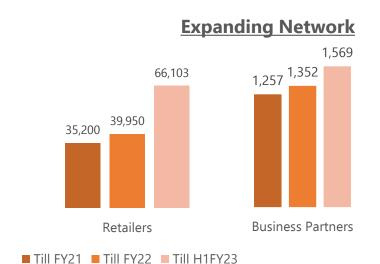
Workshops

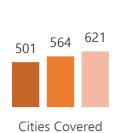
#### **6 Export Regions**

Exporting to SAARC, ASEAN, EU, LATAM, MENA & Africa













#### **Joint Venture with Buehler Motor**

#### **About Buehler Motor**

- Buehler Motor GmbH ("Buehler"), is a Germany based, leading global company providing customized mechatronic drive solutions.
- Buehler is 165 years old organisation currently headquartered in Nuremberg, Germany with manufacturing facilities in Germany, Czech Republic, USA, Mexico and China. They specialize in the automotive industry, aviation and many other industrial applications.
- Their expertise is much beyond DC and BLDC motors, gear motors and pumps. They supply more than 20 Mn unit annually to its customers.

#### Joint Venture with Uno Minda

- The Board has approved to enter into a JV agreement with Buehler Motor to develop, manufacture and market traction motors for battery driven electric 2 wheelers and 3 wheelers in India and other SAARC nations.
- Addition of Traction motors will further complement the company's already formidable EV specific product portfolio, especially the motor controllers.
- Total Capex for the project is envisaged to be Rs ~110 Crores over the course of next 5 years. This shall be funded through an appropriate mix of Equity, Debt and Internal Accruals.

#### **New 4W Lighting Plant**

- The Board has approved setting up of new lighting plant with a total outlay of Rs ~400 Crs over the course of next 5 years to meet increased demand.
- Initial outlay i.e. phase 1 is of Rs 230 Cr in next two years to set up the plant. This shall be funded through an appropriate mix of Internal Accruals and Debt.
- Phase 1 shall be operational by Q4FY24



## **Strategic Business Update**

#### **Joint Venture with Tachi-S**

#### **About JV Partner**

- Established in 1954, Tachi-S is a leading seats manufacturer headquartered in Tokyo, Japan.
- With a diversified revenue of 206 BN ¥, TACHI-S is an integrated automobile seat manufacturer having 70 facilities in 13 countries.
- Uno Minda shall hold 51% stake in this JV, while remaining stake shall be held by Tachi-S

#### JV Rationale and Way Forward

- Uno Minda group is already an established automotive seating system supplier for CVs, 2Ws and Off-road vehicles. With this JV, we firmly announce our expansion into 4Ws too
- In addition to its current offerings, the JV intends to develop following products in a phased manner subject to feasibility:
  - ✓ Seating mechanisms including sliders, height adjusters
  - ✓ Seat Frames

✓ Full Seats and Seating Assembly









## **Capital Expansion Update**

<b>Product Line</b>	Entity	Total Cost (In Crs)	Location	Capacity	Expected SOB	Update
Blow Moulding	Minda Kyoraku Ltd	90	Bengaluru	Blow Moulding and Paint Shop Facility	Q4 FY23	Capex on Track
4W Alloy Wheels	Minda Kosei Aluminum Wheels	74	Ahmedab ad	30k Wheels p.m.	Q1 FY24	Capex on track
2W Alloy Wheels	Uno Minda Ltd	190	Pune	2 MN Wheels p.a.	Q4 FY23	Capex on track
4W Lighting	Minda Industries Vietnam (MIVCL)	37	Hanoi, Vietnam	New Lighting Facility	Q3 FY23	Capex on track
EV Specific	UnoMinda EV Systems Pvt Ltd	390	Gurugram	New facility for EV specific products	Q1 FY24 Phase I	Construction started To be spend over 6 years
4W Switches	Mindarika Pvt Ltd	73	Chennai	New Switch Facility	Q2 FY24	Land acquisition complete
4W Alloy Wheels	Minda Kosei Aluminum (MKA)	190	Bawal	60k Wheels p.m.	Q2 FY25	Project announced
4W Switches	Mindarika Pvt Ltd	110	Gurugram	New Switch Facility	Q2 FY24	Land acquisition under process
4W Lighting	Uno Minda Limited	400 (Phase I – 230 Cr)	Under Evaluation	New Lighting Facility	Q4 FY24	Project announced To be spend over 5 years
EV Specific	Buehler Motor JV	110	Bawal	Traction Motor Production Facility	Q4 FY 24	Project announced To be spend over 6 years





## **CONSOLIDATED PROFIT & LOSS STATEMENT**

Particulars (Rs. Crores)	Q2 FY23	Q1 FY23	Q-o-Q%	Q2 FY22	Y-o-Y%	H1 FY23	H1FY22	YoY%
Revenue from Operations (Net of Excise)	2,877	2,555	13%	2,114	36%	5,432	3,717	46%
Raw Material	1,866	1,656		1,341		3,522	2,323	
Employee Cost	365	341		303		706	579	
Other Expenses	328	292		243		620	441	
EBITDA	318	266	20%	228	40%	584	375	56%
EBITDA Margin	11.1%	10.4%	66 bps	10.8%	29 bps	10.8%	10.1%	68 bps
Other Income	16	10		21		26	27	
Depreciation	107	99		97		207	187	
EBIT	227	176	29%	152	49%	403	214	88%
EBIT Margin	7.9%	6.9%	101 bps	7.2%	70 bps	7.4%	5.8%	165 bps
Finance Cost	19	17		18		36	36	
Profit before Share of Profit/Loss of JVs and Tax	208	159	31%	134	55%	367	178	106%
PBT Margin	7.2%	6.2%	100 bps	6.4%	87 bps	6.8%	4.8%	197 bps
Tax	55	31		42		86	56	
Profit before Share of Profit/Loss of JVs	154	128	31%	92	55%	282	122	106%
PAT Margin %	5.3%	5.0%	32 bps	4.4%	98 bps	5.2%	3.3%	190 bps
Share of Profit/Loss of JVs	29	22		21		51	16	
Net profit/(loss) after share of profit/(loss) of associates / joint ventures (A)	182	150	22%	113	61%	332	138	140%
PAT attributable to:								
- Owners of MIL	170	139	23%	95	80%	309	110	180%
- Non Controlling Interests	12	11		19		23	28	
Other Comprehensive Income	18	6		4		23	9	
Total Comprehensive Income for MIL		144	30%	99	90%	332	119	179%
TCI Margin %	6.5%	5.7%	87 bps	4.7%	184 bps	6.1%	3.2%	291 bps
Total Comprehensive Income for Non Controlling Interests	12	11		18.2		23	28	



## **CONSOLIDATED BALANCE SHEET**

Particulars (Rs. Crores)	H1 FY23	FY22
ASSETS		
1. Non-current assets		
Property, plant and equipment	2,275	2,053
Right-of-use assets	190	183
Capital work-in-progress	126	335
Goodwill	282	284
Other intangible assets	270	285
Intangible assets under development	7	11
Investment in associates and joint ventures	639	595
<u>Financial Assets</u>		
(i) Investments	133	-
(i) Other financial assets	34	26
Deferred tax assets	42	34
Other non-current assets	84	39
Non-current tax assets	30	31
Total- Non current asset	4,112	3,876
2. Current Assets		
Inventories	1,232	1,046
Financial Assets		
(i) Investments	2	12
(ii) Trade receivables	1,678	1,377
(iii) Cash and cash equivalents	238	202
(iv) Bank balance other than (iii) above	25	32
(v) Other financial assets	119	46
Other current assets	264	240
Total- Current assets	3,557	2,956
TOTAL ASSETS	7,670	6,832

Particulars (Rs. Crores)	H1 FY23	FY22
EQUITY AND LIABILITIES		
Equity share capital	115	57
Share Application Money Pending Allotment	2	-
Other equity	3,639	3,381
<b>Equity attributable to owners of the Company</b>	3,756	3,438
Non-controlling interest	340	326
Total Equity	4,095	3,765
1. Non-current liabilities		
Financial Liabilities		
(i) Borrowings	362	375
(ii) Lease liabilities	104	111
(iii) Other financial liabilities	84	33
Provisions	91	85
Deferred tax liabilities	58	62
Other non current liabilities	4	58
Total- Non current liabilities	703	725
2. Current Liabilities		
Contract liabilities	115	116
<u>Financial Liabilities</u>		
(i) Borrowings	609	441
(ii) Lease liabilities	15	17
(iii) Trade payables		
(a) Dues of micro & small enterprises	327	179
(b) Dues of creditors other than micro & small enterprises	1,376	1,233
(iv) Other financial liabilities	157	177
Current tax liabilities	31	28
Other current liabilities	144	87
Provisions	98	64
Total Current liabilities	2,871	2,342
TOTAL Equity and Liabilities	7,670	6,832





### **ABOUT UNO MINDA**





**Seats** 

**Telematics** 

#1

**Automotive Horns** 

**Alloy Wheels** 

**Blow Moulding** 

**Parts** 

**Automotive** 

**Switches** 

#2

**Reverse Parking** 

Sensor

**Speakers** 

**Airbags** 

**Air Filters** 

- Uno Minda Limited is one of the leading manufacturers of auto components domestically with leadership
  across key product segments. With 20+ Product Lines, 1000+ Business Partners and over 23,000
  employees, covering 50,000+ touch points, the company has 6 decades of experience in the Auto
  space
- The company has a well diversified product portfolio with marquee clientele, both globally and domestically.
- Continuously expanding capabilities through capacity expansion & partnerships with global majors.
- Product portfolio is well insulated from any foreseeable market disruptions, with an ICE-EV agnostic product portfolio and constantly increasing kit value, leading to higher wallet share with existing and potential clients.
- The company has been steadily growing its global presence through sustained capacity additions and channel expansions.
- Strong R&D focus and infrastructure helps in in-house product development and localization of products, with a team of 700+ engineers, 275+ Patents and 250+ design registrations, with 75+ R&D technology projects underway
- Track record of robust financial performance and delivering strong shareholder returns, supported by reputed promoters with rich experience and backed by professional management team.
- Uno Minda over the years has diversified across product divisions (Acoustics, Switches, Castings, Lighting and others), segments (4Ws & 2Ws) and geographies (International & Domestic) and channels (replacement & OEM).

## **GLOBAL & DOMESTIC PRESENCE - UNO MINDA**

Mexico

(Queretaro)

Colombia

(Manizales)



## Strategically located plants across all major auto hubs

#### **Overseas**



**6** Plants



Sales Offices



Design Centers

#### **India**



66 Plants



11 R&D Centers



Head Office



Registered Office



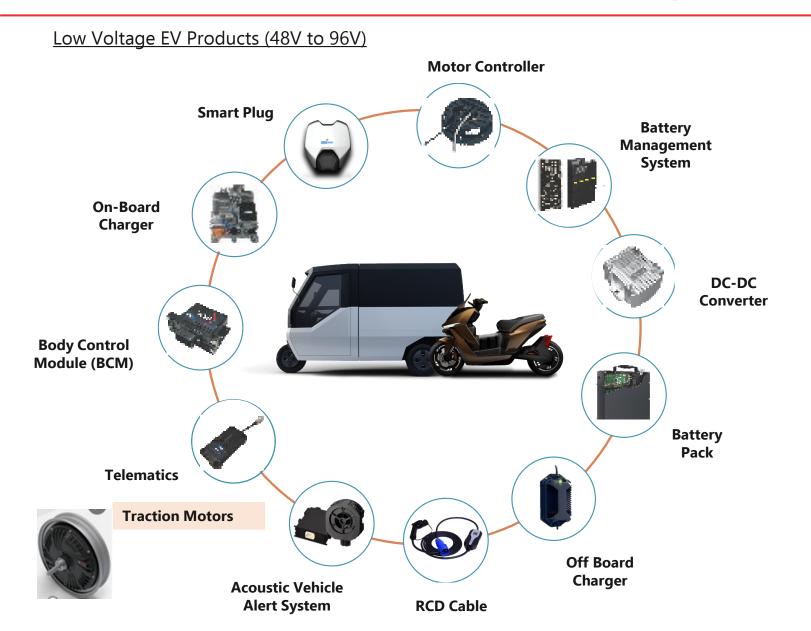








## **UNO MINDA's EV PRODUCT PORTFOLIO (2W & 3W)**



# **Products under Production and supply**

Battery Management System (BMS)
On Board Charger
Off Board Charger
RCD Cable
Body Control Module
Smart Plug
Telematics

#### Orders received, SOP in H1 FY24

Motor Controllers

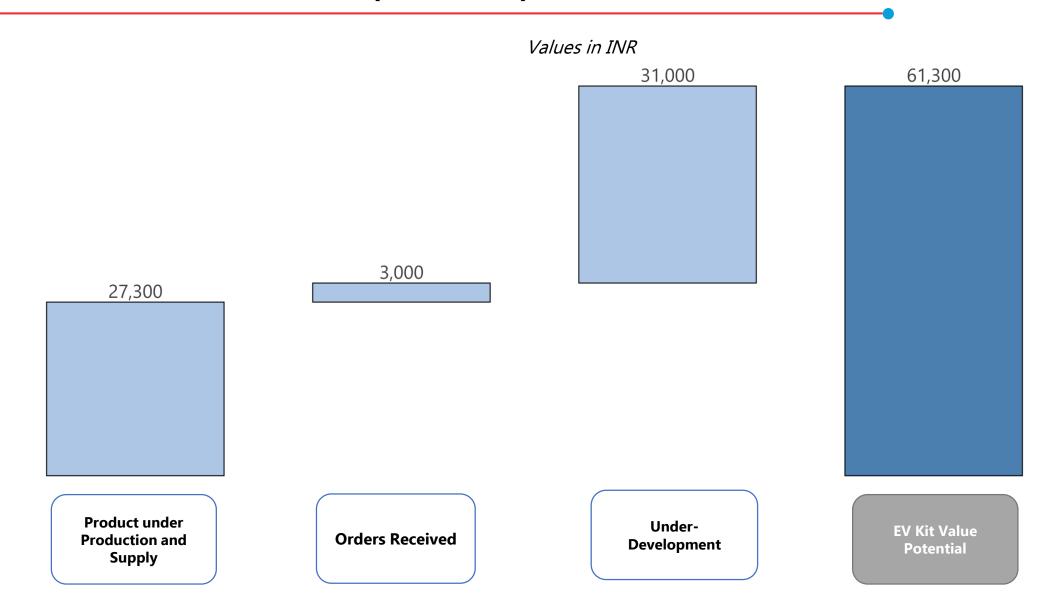
DC-DC Converter

#### **Under Development**

<b>Traction Motors</b>
Battery Packs
Acoustic Vehicle Alert System (AVAS)



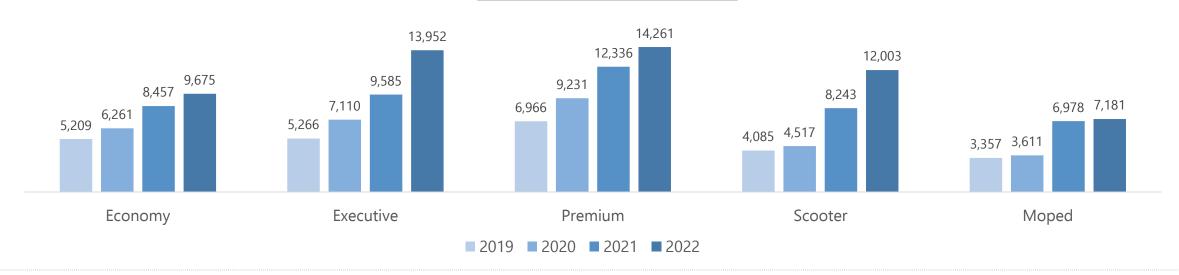
## **POTENTIAL EV KIT VALUE (2W & 3W)**



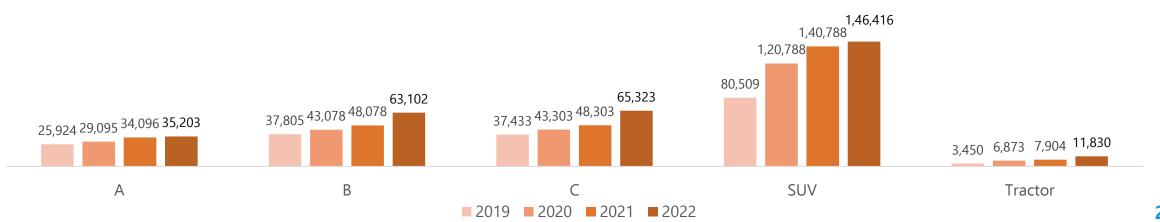








### Kit Value – 4 Wheelers





## **Environment, Social and Governance (ESG) Initiatives**







#### **Environmental**

- Group has taken various initiatives which are expected to have environmental benefits and reduce operational costs
- Roof-top solar installation- Installed 9.27 MW rooftop solar cells across 23 plants- ~10% of power requirement of the Group
- Solar Open access renewable energy- 13.59 MW capacity across 06 plants (in Maharashtra & Tamilnadu)
- Green belt plantation drive- ~40% green area for new plants
- Many energy efficiency projects implemented i.e.
   Electronic Commutated Blowers in AHU's, VFD installation, APFC panels, LED lights, WHRS installation, Conversion of furnaces from HSD to PNG etc.

#### Social

- Vision to enable and empower every member of the society particularly the disadvantaged to live with dignity and happiness
- Samarth Jyoti was started in 2012 under the aegis of Suman Nirmal Minda Charitable Trust to engage and empower the underprivileged people in the rural areas through education, vocational training and skills enhancement programs which has supported over 150 Self Help Group (SHGs) so far.
- Supported nearby govt. schools and aaganwadi with infrastructure development.
- Providing short term courses to women in the area of Beautician, Computer training and Cutting & Tailoring.

#### **Corporate Governance**

- Mission to continually enhance the stakeholders' value through global competitiveness while contributing to society
- Corporate Governance framework ensures effective engagement with our stakeholders and which help us to evolve with changing time
- Corporate Governance focusses on appropriate size & mix of Board, formation of various Board Committees, etc.
- More than half of the composition of board is held by Independent Directors reflecting our commitment towards ensuring governance of highest order



Mindarika Pune



Minda Kosei Bawal



S.L Minda Memorial Hospital, Bagla – Haryana



The Suman Nirmal Minda School (TSNMS), Near Detroj, Gujrat



Uno Minda Covid Care Center, Gurgaon



Uno Minda Covid Care Center, Gurgaon



## THANK YOU.

#### **Corporate Office**

Uno Minda Ltd (Formerly known as Minda Industries Ltd)

Village Nawada Fatehpur, P.O. Sikanderpur Badda, Manesar, Gurgaon – 122004, India. For further information, please contact

Company

Uno Minda Ltd.

Mr. Ankur Modi
Head Corporate Finance and
Communication
amodi@unominda.com

**Investor Relations Advisors** 

**Strategic Growth Advisors Pvt. Ltd.** 

Mr. Jigar Kavaiya

<u>Jigar.kavaiya@sgapl.net</u> | www.sgapl.net









